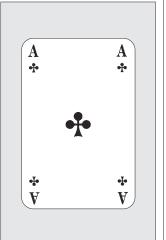
FORVAS The Frame Formwork



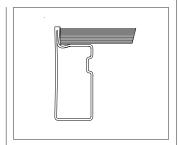






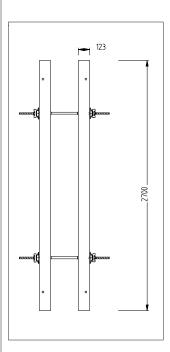
What lasts for a long time is | Cost-saving System really good

The geometric stability and torsion resistance of FORMAS frames are due to the generous proportions of their special high quality steel profile sections. These combined with stable 21mm thick plywood give the structural elements high compression strength and durability qualities. The robust design means that FORMAS is able to satisfy the highest specifications of the modern construction industry.

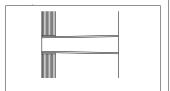


The basic 135 cm wide FORMAS panel and the small number of anchoring points guarantee short formwork times and help save costs. A key feature of the result is the reduced number of joint gaps showing in the concrete. Working with the logical, easy-fit system is quick, rational and cost-efficient.





A high quality powder coating protects the frames against mechanical damage and corrosion. Concrete residue is easy to clean off, thus saving on costly labour time. The seals over the hollow spaces of the frame profile sections also prevent the frames from corroding inside. These costly protective measures are reflected in the durability of your FORMAS system.



Details like conical anchor sleeves are a matter of course with FORM**AS**



The easy-fit design of FORMAS carries through to the attachment of accessories. Each panel is equipped with three traversing open C-profiles.

The optimum fastening solution is therefore always available to you for attaching push-pull props, beam yoke walers, scaffold jacks and other accessories.









MULTI-CLAMP - multi-talented

MULTI-CLAMP - Ensures tidiness

With the MULTI-CLAMP, you have only one fastener for almost every case. It can be used at any point on the circumference of the frame profile section. It is fastened with a few hammer blows, which means that even the upper clamps can be fitted from floor level.

For work in noise-sensitive areas, the MULTI-CLAMP can be fully locked to exclude noise by tightening the wing nut. The MULTI-CLAMP provides a safe, vibration-proof unit fastener for universal use.

Each FORMAS basic panel is equipped with two holders for the MULTI-CLAMPS. When the formwork is removed, the MULTI-CLAMPS are fastened to the holders. The panels can be stacked as usual.

And the great advantage is that the MULTI-CLAMPS are readily available on the panel for the next installation. The number of loose formwork parts for transport and storage is reduced to a minimum.





The MULTI-CLAMP's screw clamp ensures smooth adjustment. The wear-resistant self-cleaning thread is enduringly safe. Filler timbers up to 6cm thick are also fitted with the MULTI-CLAMP, just like corner posts.

The universal applicability of the MULTI-CLAMP significantly reduces costs. It saves on material purchasing costs, since only a minimum number - if any - of special fasteners are now needed for compensations.







Flexibility in the system

Easy corner formwork

FORMAS is ideal because it is easy to handle and offers uncomplicated solutions for length compensations and a useful range of panel widths. Whether upright or horizontal, the symmetry of the FORMAS panels ensures a perfect fit to any ground plan.

Even better flexibility can be achieved by using panels of different heights. The system offers 270 cm and 135 cm high panels.

Corners can easily be mounted from inside and outside corner angles and two panels.

The width of these panels depends on the wall thickness and side length (25cm) of the inside corner







Corners with blunt or sharp angles can be formworked with movable corner angles.

The movable corner angles can be locked at 90°.







Fixed 135° corner panels can also be supplied if necessary.

Any unfilled lengths in outer or inner formwork are equalized by filler timbers and MULTI-CLAMPS.







You can fit filler timber measuring up to 6cm with the MULTI-CLAMP. Any unfilled lengths can be taken up over several panel joins. Filler is available for taking up larger unfilled lengths. Beam yoke walers can be simply attached to the open C-profiles to stiffen the filler timbers.



Time is money

You can install formwork particularly quickly using FORMAS large surface panels. The FA 240 / 270 unit with a surface of almost 6.5m2 is suitable for upright or horizontal

It also saves on costs due to the reduced number of fasteners.

All FORMAS and ALU-FORMAS panels can be combined without compromise or extra parts. ALU-FORMAS panels have the same framework dimensions as FORMAS. No additional fasteners are needed.

A good combination

The accessories are identical, which means that there is no possibility of confusion. And ... you will not need to purchase any extra parts. The logical system grid is fully compatible with FORMAS, and therefore very simple to combine.









A complete range

An extensive range of accessories completes the FORMAS system. Whether you need polygon or circular shaped formwork, or single face conreting or column formwork for fair-faced concrete, FORMAS always offers the right solution.







Personalised and flexible

Please contact us to discuss any special appearance requirements you have for "your" FORMAS. We will supply your formwork on request with our OPTIFORM plastic-coated plywood.

Do you have a company colour? We can supply formwork in any RAL colour. We will be happy to comply with any special requirements and appearances.

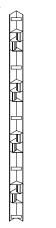




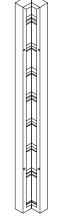
REBER FORMAS **Parts List**



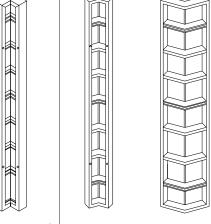


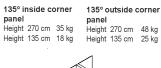


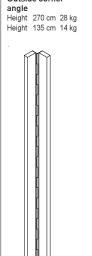
Outside corner



Inside	corne	r angle
Height	270 cm	38 kg
∐oiaht	135 cm	24 kg



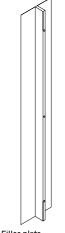




Outside corner angle movable Height 270 cm 47 kg Height 135 cm 25 kg



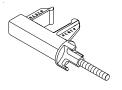
Inside corner angle movable Height 270 cm 69 kg Height 135 cm 37 kg



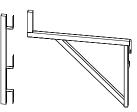
Filler plate Height 270 cm 49 kg Height 135 cm 27 kg

Powder-coated panels

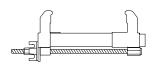
	Breite cm	Höhe cm	Gewicht kg
panel FA panel FA panel FA panel FA panel FA	240 135 90 80 74	270 270 270 270 270 270	340 185 120 110 104
panel FA panel FA	60 55	270 270	90 86
panel FA panel FA	50 49 45	270 270	80 79 75
panel FA panel FA panel FA	30 24	270 270 270	61 55
panel FA	20	270	51
panel FA panel FA	135 90 80	135 135 135	95 69 63
panel FA panel FA panel FA	74 60	135 135 135	59 51
panel FA panel FA	55 50	135 135	48 45
panel FA panel FA	49 45 30	135 135 135	44,5 42 33
panel FA panel FA panel FA	24 20	135 135 135	29 27



Multi-clamp max. adjustment 6 cm 3,1 kg



9 kg Scaffold jack with handrail post



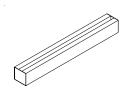
Compensation clamp 5,8 kg max. adjustment 20 cm



Lifting hook



85 cm anchor tie rod 3,7 kg with combination plate



145 cm beam yoke waler 11 kg 70 cm beam yoke waler



Hook headed bolt 0,6 kg



0,8 kg Retaining bracket



REBER GmbH Industriestr. 11 D-74357 Bönnigheim Tel.: 0049 07143 402760 Fax: 0049 07143 40276-29 info@reber-schalung.de www.reber-schalung.de