

The Foundation Layer

# Series 70 eRDP-FS

Web Enabled Remote Distribution Panel



**Product Brochure** 

# The LayerZero eRDP-FS Remote Distribution Panel Maximizes Power Reliability

#### **eRDP-FS** Is Inspired by NFPA-70E

The Series 70 eRDP-FS is a Power Distribution Unit for critical industries. It features an NFPA 70E friendly design, open layout, and the IP-20 rated Finger-Safe SafePanel, to help protect operators and ensure safe operation. With an emphasis on reliability, safety, connectivity, and power quality monitoring, the Series 70 eRDP-FS provides high-reliability power.

The Series 70 eRDP-FS is designed to be easy to work with, featuring front access for circuit breakers, and side access for input connections.





#### LayerZero's eRDP-FS Product Features

#### Reliability

- Silver Plated Input Terminals: Silver Has Excellent Conductivity To Provide Superior Electrical Performance and Reliability
- Machined Hardware: Machined Cap Screws and Engineered Disc Springs Maintain Constant Torque Throughout Product Life
- ☑ Convection Cooling: Natural Convection-Cooled Heat Dissipation System is Maintenance-Free
- ☑ Serialized Critical Board Tracking: Critical Boards Are Serialized And Cataloged in an Active Database For Traceability
- ☑ Selective Trip Coordination: Main Breaker Will Not Trip In The Event of a Downstream Fault.

#### Safety

- ☑ InSight™ IR Portholes: Bolted Connections Can Be IR Scanned With the Dead-Front Doors Closed
- Sectionalized Components: Separations Between Each Section To Maintain Maximum Operator Safety
- Polycarbonate Windows: Allows Circuit Breaker Positions Viewed With The Dead-Front Door Closed
- ☑ Dead Front Hinged Doors: Barrier To Provide A Safe Working Area With No Exposed Live Parts
- ☑ Guided Wireways: Helps Keep Wires Organized

#### Connectivity

- ☑ Ethernet Connectivity: Secure VPN Router Connects To Network For Advanced Remote Monitoring Capabilities
- ☑ Modbus/TCP: Open Connectivity to Existing Monitoring Systems Without Proprietary Limitations
- ☑ NTP Time Clock Synchronization: Facilitates Timeline-Based Logging For Post-Event Reconstruction
- ☑ SNMP Connectivity: Permits Remote Management Via Simple Network Management Protocol
- ☑ Bluetooth Connectivity: Wirelessly Set Up Panels At The Point-Of-Impact

#### **⊙zen** DPQM

- ☑ Real-Time Waveform Capture: Automatically Captures A Picture Of The Power Six-Cycles Before and After Every Event
- ☑ Optional Local Touch-Screen Interface: Password-Protected Color Touch-Screen GUI For Local ePODs Setup/Operation
- ☑ Black-Box Forensics: eRDP-FS Captures and Records Events To Provide Vital Information In Root-Cause Analysis

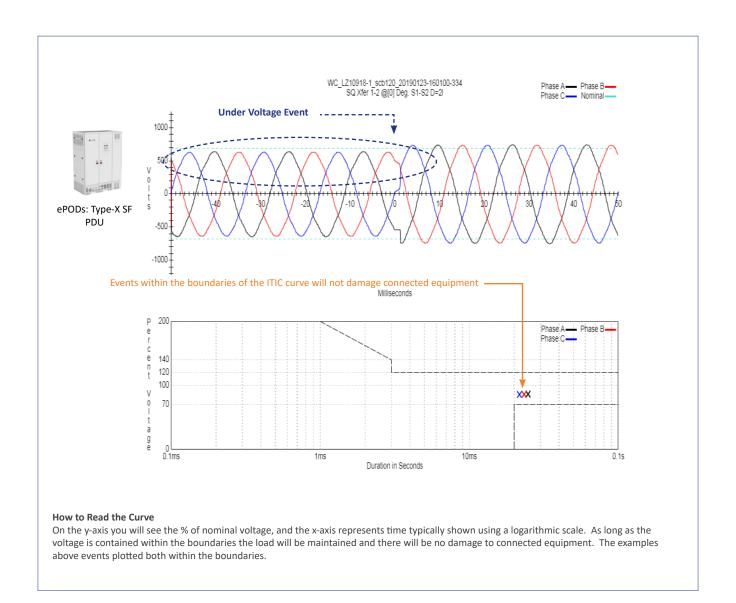


All LayerZero products break down power sources into samples for power quality analysis. This data is remotely accessible by connecting to the units via web browser.

The following "voltage sag" factory test was performed on a LayerZero Series 70 ePODs: Type-X PDU. Each phase is represented by a colored line, plotting the voltage over a period of time.


In the example below, the voltage of all three phases dropped below the user-defined setpoint, which triggered an undervoltage event, an automatic waveform capture, and an ITIC plot of the event.

On LayerZero PDUs and RPPs, waveforms and ITIC plots are generated for every phase, on every circuit, for every event.





# **Equipment Layout**





# **Equipment Construction Detail**

- 1. Hinged Dead Front Doors
- 2. Silver Plated Terminals
- 3. Zen DPQM Local Display
- 4. Zen DPQM Controls
- 5. Bluetooth Connectivity
- 6. Polycarbonate Window
- 7. InSight™ IR Portholes
- 8. Convection Cooled Exhaust
- 9. SafePanel™ Distribution
- 10. Subfeed Circuit Breakers
- 11. T-Handle for CB Removal
- 12. CTs for Zen DPQM



- 13. Alarm & Bypass Indicator
- 14. PBM Status Indicator
- 15. Logged In User
- 16. Navigation Menu





# **Reliability Features**

#### **Silver Plated Terminals**

LayerZero utilizes silver plating on all bus joints to be able to provide the highest performance. Silver has high conductivity and low resistance - which makes for a great contact.



#### **Machined Hardware**

Our bolted connections utilize machined cap screws and engineered disc springs. The result is a flat pressure vs deflection profile to ensure that all bolted connections maintain constant torque through the life of the product.

These technologies have been well tested in disparate environments of wide temperature ranges to help ensure that, once connections have been tightened, they stay that way.



#### Serialized circuit boards

We serialize and track all critical circuit boards and memory cards through our eBOSS portal, which allows customers to reference which components their machines are made from, who tested the components, as well as the ability to view notes generated from testing.

Serialized components offer the ability to drill-down on prospective component failure utilizing predictive modeling techniques, so if part fails, the instance can be cross-referenced with similar parts. This preventative maintenance helps ensure maximum uptime.





# **Safety Features**

#### **Sectionalized Components Help Maximize Operator Safety**

Operators are well-protected from exposed connections. There is a physical separation between the main circuit breaker(s) and branch circuit breakers. All connections are optically isolated to minimize risk. Polycarbonate windows are utilized to permit visibility and maximize operator safety.

Energized parts are all insulated, covered, recessed, &/or internally mounted for safer operation of the unit. In addition, sections that isolate machine components are insulated.

After installation, there is no need to open the eRDP-FS main circuit breaker inner cabinet.



#### Scan Bolted Connections with Dead-Front Doors Closed

The left inner dead-front doors contain strategically positioned IR-scan portholes to enable safe thermal scanning of all bolted connections with the deadfront closed, without exposing the operator to power circuit voltage.

The IR window swivels upward and unlocks with key-hole access to reveal a mesh, allowing the operator to point-and-shoot thermal cameras to obtain accurate readings. LayerZero provides documentation for proper thermal scanning procedures.



#### **Polycarbonate Windows**

The Series 70: eRDP-FS is equipped with polycarbonate windows located on the outer doors. Circuit breaker positions can be viewed with the dead-front doors closed.

In addition, a hinged polycarbonate window on the input terminals increases safety by eliminating exposure to live bus.





# **Safety Features**

#### The LayerZero SafePanel™

The Series 70 eRDP-FS features an IP-20, finger-safe panel board, meaning that the opening will not allow ingress of  $\frac{1}{2}$ " (12.5mm) diameter probe, for maximum operator safety.

An arc can form as two live conductors are separated – such as the removal of a circuit breaker from a panel board. The SafePanel design ensures that a potential arc would be contained in the connection well so that even if a branch breaker were to be removed, the arc would be contained in the connection well.

Insulated with the components deeply isolated, removal of the breaker is safe and easy.



#### **eRDP-FS 1200 A Circuit Breaker Installation Process**



The Breaker Is Inserted Into The SafePanel



Screws Help Secure The Breaker



The Handle Is Unlocked



For Maximum Safety, The SafePanel Has Recessed Bus Work and Finger Safe Lattice.



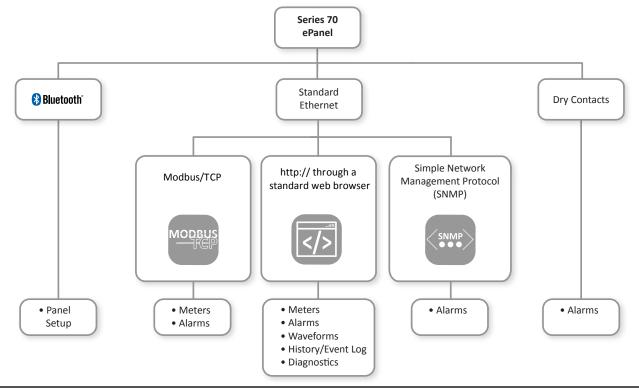
# **Connectivity Options**

#### **Bluetooth Keeps Panel Board Names Up-To-Date**

Coordinate efforts to keep panel board naming conventions accurate and up-to-date with Bluetooth connectivity. In critical facilities, Facilities typically install the physical circuit breakers, while IT workers manage naming of panel designations.

With Bluetooth connectivity, the naming of circuit breakers can be taken care of at the point-of-impact, bringing together the efforts of facilities and IT for more accurate panel names.







# **Power Quality Monitoring**



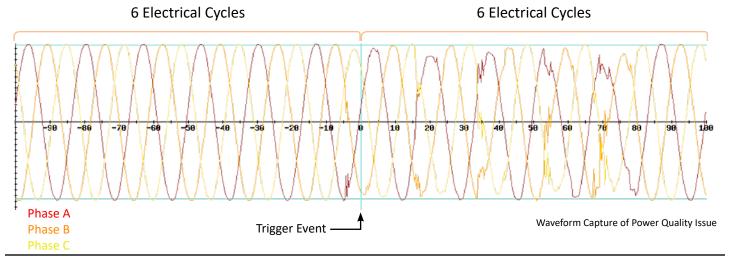
The Series 70 eRDP-FS is equipped with Zen DPQM (Distribution Power Quality Monitoring), an all encompassing monitoring system with local and remote communications options.

From basic monitoring & alarm reporting, to advanced power quality monitoring functionality, Zen DPQM provides a wide-range of options to help you be aware, be vigilant, be proactive in your quest to create a safe, stable and reliable operation.



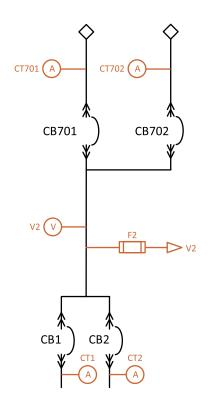
#### **Zen DPQM Provides Answers**

Zen DPQM provides timestamped pictures of waveforms before and after events, providing information that enables facilities to go back in time to methodically identify and correct the root causes of events. Zen actively captures power quality information at the STS, PDU, and RPP - permitting thorough post-event analysis.




# **Power Quality Monitoring**

# 



- A Current Metering Point
- Voltage Metering Point
- Power Quality Metering Point
- Branch Current Monitoring





# **Technical Specifications**



	Zen DPQM Parameters	Mains	Subfeeds or Branch Circuits
Voltage Monitor	Volts (L-L) Phase A/B/C (volts RMS)	<b>/</b>	
	Volts (L-N) Phase A/B/C (volts RMS)	<b>/</b>	
	Phase Rotation	<b>/</b>	
Current Monitor	CT Reversed Phase A/B/C/N	<b>/</b>	<b>/</b>
	Current Phase A/B/C/N (amperes RMS)	<b>/</b>	<b>/</b>
	Frequency (hertz)	<b>/</b>	
	Real Power (kilowatts)	<b>/</b>	<b>/</b>
	Apparent Power (kilovolt-amperes)	<b>/</b>	<b>✓</b>
	Reactive Power (kilovolt-amperes reactive)	<b>/</b>	<b>/</b>
	Power Factor	<b>/</b>	<b>/</b>
Power Monitor	Energy (kilowatt-hours)	<b>/</b>	<b>/</b>
	Block Demand (kilowatts)	<b>/</b>	<b>/</b>
	Block Demand Peak (kilowatts)	<b>/</b>	<b>/</b>
	Rolling Demand (kilowatts)	<b>/</b>	<b>/</b>
	Rolling Demand Peak (kilowatts)	<b>/</b>	<b>✓</b>
Power Quality	Percent VTHD (percent)	<b>/</b>	<b>/</b>
	Waveform Capture	<b>/</b>	<b>/</b>
Alarms	Phase - Under Voltage A/B/C (Alarm)	<b>/</b>	
	Phase - Over Voltage A/B/C (Alarm)	<b>/</b>	
	Phase - Low Voltage A/B/C (Warning)	<b>/</b>	
	Phase - High Voltage A/B/C (Warning)	<b>/</b>	
	Phase - Over Current A/B/C (Alarm)	<b>/</b>	<b>/</b>
	Phase - High Current A/B/C (Warning)	<b>/</b>	<b>/</b>
	Under Frequency (Alarm)	<b>/</b>	
	Over Frequency (Alarm)	<b>/</b>	
	High VTHD (Warning)	<b>/</b>	
	Over VTHD (Alarm)	<b>/</b>	
	Phase Rotation (Alarm)		

All product specifications are subject to change without notice.



# **Technical Specifications**

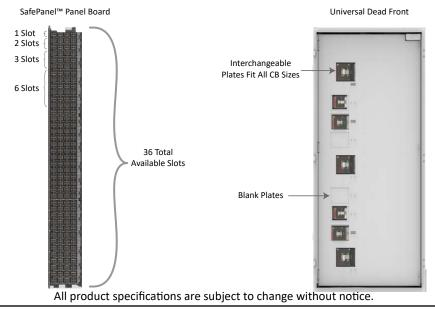
eRDP Models with System Withstand Ratings		
120/208V, 3-Phase, 4-Wire + Ground	100 kA	
220/380V, 3-Phase, 4-Wire + Ground		
230/400V, 3-Phase, 4-Wire + Ground		
240/415V, 3-Phase, 4-Wire + Ground	65 kA	
277/480V, 3-Phase, 4-Wire + Ground		
480V, 3-Phase, 3-Wire + Ground		
575V, 3-Phase, 3-Wire + Ground	42 kA	
600V, 3-Phase, 3-Wire + Ground	42 KA	

Mechanical Characteristics		
Dimensions	36"W x 88"H x 24"D (610 mm x 2235 mm x 914 mm)	
Weight	510 lbs (231 kg)	
Enclosure Mounting	Wall-Mounted	
Frame Construction	Welded Frame	
Electrical Connections	Flexible Laminated Bus, Silver-Plated Solid Busbar	
Color	Textured Powder Coat White (RAL 7035), Blue (RAL 5017), Black, Custom	
Seismic Floor Anchors	Optional	
Seismic Floor Stand	Optional	
Sectionalization	Engineered Composite Insulation, Dead Front Doors	
Circuit Breaker Identification	Labels Viewable Through Polycarbonate Window	
Electrical Characteristics		
Input Voltage	120/208V, 3-Phase, 4-Wire + Ground; 220/380V, 3-Phase, 4-Wire + Ground; 230/400V, 3-Phase, 4-Wire + Ground; 240/415V, 3-Phase, 4-Wire + Ground; 277/480V, 3-Phase, 4-Wire + Ground; 480V, 3-Phase, 3-Wire + Ground; 575V, 3-Phase, 3-Wire + Ground; 600V, 3-Phase, 3-Wire + Ground	
Withstand	100 kA	
Configuration	Parallel (P), Shared Parallel (SP), Dedicated (D), Feed Through (FT)	
Frequency	50 Hz, 60 Hz	
Poles	3-pole, 4-pole	
Neutral Rating	100%, 200%	
Circuit Breaker Type	Electronic Trip, Molded Case Switch, Thermal Magnetic Trip	
Distribution	SafePanel™ Distribution	
Power Quality Monitoring		
Power Quality Monitoring Technology	Zen DPQM™ (Distribution Power Quality Monitoring)	
Waveform Capture	Local Display, Remote Display via Web Browser	

# **Technical Specifications**

Operational Characteristics			
Cooling	Convection Cooling		
Cable Access	Top/Bottom		
Service Access	Front and Side Access		
IR Scan Port Type	InSight™ IR Portholes		
Display Type	3.2" LCD with Membrane, 10.5" Color Touch Screen GUI (Optional)		
Connectivity			
Meters	Local Display, Ethernet, Modbus/TCP, http via Web Browser (Non-Proprietary)		
Alarms	Local Display, Ethernet, Modbus/TCP, http via Web Browser (Non-Proprietary)		
Summary Alarm	Dry Contacts		
Waveforms	Local Display, Ethernet, http via Web Browser (Non-Proprietary)		
History/Event Log	Local Display, Ethernet, http via Web Browser (Non-Proprietary)		
Diagnostics	Local Display, Ethernet, http via Web Browser (Non-Proprietary)		
Time Synchronization	Network Time Protocol (NTP)		
Standards Conformance			
UL	ETL and cETL listed to UL 60950		
Number of Output Circuit Breakers			
Number of Available SafePanel™ Slots	36		
CB Rating	Number of Slots Required		

Number of Output Circuit Breakers		
Number of Available SafePanel™ Slots	36	
CB Rating	Number of Slots Required	
100 AF	2	
250 AF	3	
400 AF	3	
400 AF 100%	6	
800 AF	6	



© Copyright 2019 LayerZero Power Systems, Inc.



Learn more at www.LayerZero.com



LayerZero Power Systems, Inc. 1500 Danner Drive Aurora, OH 44202 U.S.A.

© 2019 LayerZero Power Systems, Inc.

LayerZero Power Systems, LayerZero.com and the LayerZero logo are registered trademark of LayerZero.

All product specifications are subject to change without notice.