

The Foundation Layer

Series 70 ePanel-HD1

High-Density Wall-Mounted Remote Power Panel



Be Ready For *Ultra* High-Density Requirements With ePanel-HD1 High-Density RPP

Standard features include: Selective Trip Coordination, Bluetooth Connectivity, Disturbance Analyzing Waveform Capture, Modbus/TCP, SNMP, HTTP protocols supported.





LayerZero's ePanel-HD1 Product Features

•••••	Reliability							
V	Silver Plated Input Terminals: Silver Has Excellent Conductivity To Provide Superior Electrical Performance and Reliability							
V	Machined Hardware: Machined Cap Screws and Engineered Disc Springs Maintain Constant Torque Throughout Product Life							
V	Convection Cooling: Natural Convection-Cooled Heat Dissipation System is Maintenance-Free							
V	Serialized Critical Board Tracking: Critical Boards Are Serialized And Cataloged in an Active Database For Traceability							
V	Selective Trip Coordination: Main Breaker Will Not Trip In The Event of a Downstream Fault.							
V	High Density Distribution: Supports High-Density and Ultra-High Density Distribution							
Safety								
V	InSight™ IR Portholes: Bolted Connections Can Be IR Scanned With the Dead-Front Doors Closed							
V	Sectionalized Components: Separations Between Each Section To Maintain Maximum Operator Safety							
V	Polycarbonate Windows: Allows Circuit Breaker Positions Viewed With The Dead-Front Door Closed							

Dead Front Hinged Doors: Barrier To Provide A Safe Working Area With No Exposed Live Parts

☑ Guided Wireways: Helps Keep Wires Organized

Connectivity

- **Ethernet Connectivity:** Secure VPN Router Connects To Network For Advanced Remote Monitoring Capabilities
- Modbus/TCP: Open Connectivity to Existing Monitoring Systems Without Proprietary Limitations
- ☑ NTP Time Clock Synchronization: Facilitates Timeline-Based Logging For Post-Event Reconstruction
- SNMP Connectivity: Permits Remote Management Via Simple Network Management Protocol
- Discrete Set Up Panels At The Point-Of-Impact

⊙ZEN DPQM

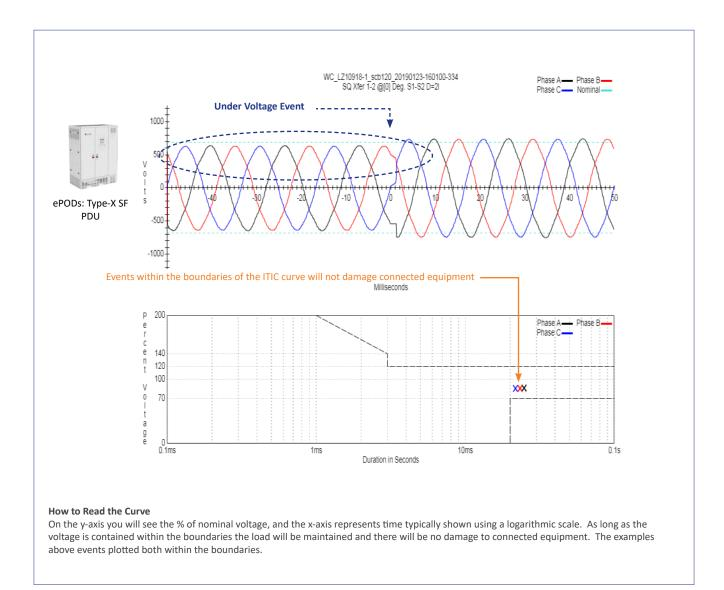
- **Real-Time Waveform Capture:** Automatically Captures A Picture Of The Power Six-Cycles Before and After Every Event
- ☑ Optional Local Touch-Screen Interface: Password-Protected Color Touch-Screen GUI For Local ePODs Setup/Operation
- Disck-Box Forensics: ePanel-HD1 Captures and Records Events To Provide Vital Information In Root-Cause Analysis

All LayerZero products break down power sources into samples for power quality analysis. This data is remotely accessible by connecting to the units via web browser.

The following "voltage sag" factory test was performed on a LayerZero Series 70 ePODs: Type-X PDU. Each phase is represented by a colored line, plotting the voltage over a period of time.

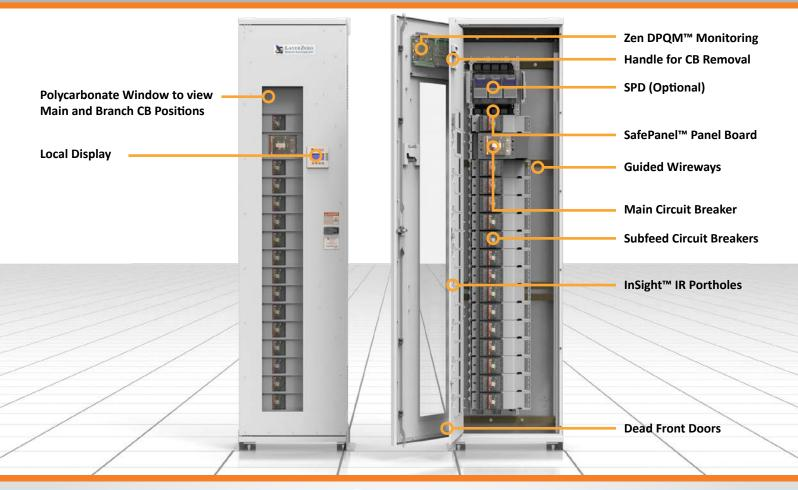
In the example below, the voltage of all three phases dropped below the user-defined setpoint, which triggered an undervoltage event, an automatic waveform capture, and an ITIC plot of the event.


On LayerZero PDUs and RPPs, waveforms and ITIC plots are generated for every phase, on every circuit, for every event.





Equipment Layout







© Copyright 2019 LayerZero Power Systems, Inc.

Reliability Features/Safety Features

Floor or Wall Mounted Distribution

ePanel-HD1 has the option to be floor mounted or mounted on a wall.



Dead-Front Hinged Doors Maximize Operator Safety

The Series 70 ePanel-HD1 utilizes dead-front hinged doors.

Dead-Front hinged doors allows for operation of circuit breakers safely.





Safety Features

View CB Positions With Dead-Front Doors Closed

Our Series 70 product line was inspired by NFPA-70E, to help data centers drastically reduce the risks of their energy distribution systems.

SafePanel circuit breaker positions can be viewed with the dead-front door closed.



Serialized circuit boards

We serialize and track all critical circuit boards and memory cards through our eBOSS portal, which allows customers to reference which components their machines are made from, who tested the components, as well as the ability to view notes generated from testing.

Serialized components offer the ability to drill-down on prospective component failure utilizing predictive modeling techniques, so if part fails, the instance can be cross-referenced with similar parts. This preventative maintenance helps ensure maximum uptime.





Safety Features

The LayerZero SafePanel™

The Series 70 ePanel-HD1 features an IP-20, finger-safe panel board, meaning that the opening will not allow ingress of $\frac{1}{2}$ " (12.5mm) diameter probe, for maximum operator safety.

An arc can form as two live conductors are separated – such as the removal of a circuit breaker from a panel board. The SafePanel design ensures that a potential arc would be contained in the connection well so that even if a branch breaker were to be removed, the arc would be contained in the connection well.

Insulated with the components deeply isolated, removal of the breaker is safe and easy.





The Breaker Is Inserted Into The SafePanel



Screws Help Secure The Breaker



The Handle Is Unlocked



For Maximum Safety, The SafePanel Has Recessed Bus Work and Finger Safe Lattice.



ePanel-HD1 1200 A Circuit Breaker Installation Process

Convenience Features

High Density Distribution

LayerZero Series 70 ePanel-HD1 is a High Density Remote Power Panel, designed for critical power applications such as data centers and missioncritical environments.


In addition, ePanel-HD1 is ready for *ultra* highdensity applications.



Guided Wireways

Help keep cables and wiring organized with our guided wireways.







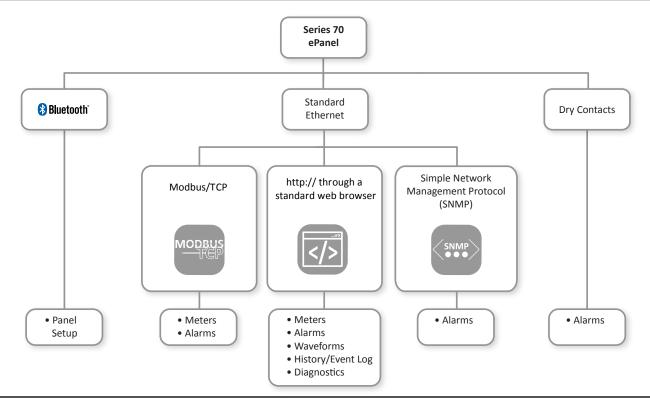
Connectivity Options

Bluetooth Keeps Panel Board Names Up-To-Date

Coordinate efforts to keep panel board naming conventions accurate and up-to-date with Bluetooth connectivity. In critical facilities, Facilities typically install the physical circuit breakers, while IT workers manage naming of panel designations.

With Bluetooth connectivity, the naming of circuit breakers can be taken care of at the point-of-impact, bringing together the efforts of facilities and IT for more accurate panel names.









Power Quality Monitoring

• Zen DPQM

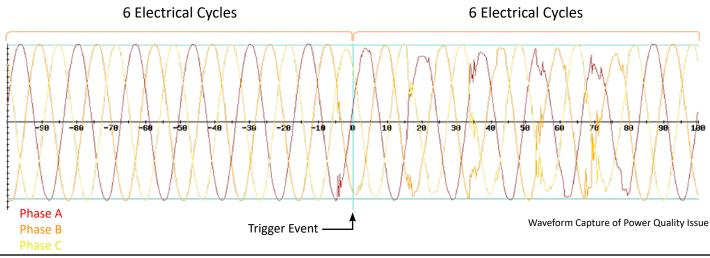
The Series 70 ePanel-HD1 is equipped with Zen DPQM (Distribution Power Quality Monitoring), an all encompassing monitoring system with local and remote communications options.

From basic monitoring & alarm reporting, to advanced power quality monitoring functionality, Zen DPQM provides a wide-range of options to help you be aware, be vigilant, be proactive in your quest to create a safe, stable and reliable operation.

Roden m	(ERZERO R SYSTEMS, INC.			
Rata	Waveforms	1981		
Restores	Led update: 10/13/2012 Time;	(here		-
Series .	Time	Panel Samola	Print front Victory	
Service	23559254 23592254	1 100	Resson for Captany	
Logia	205-09-02 09 26 26	3 10c	Devi salo	
	2015-05-07 09-16-01	1 10	Sprid suby Sprid suby	
	2015-09-04 17-75-18	1 100	Syst path	
	205-03-01 20 78 /4	476	Spvi paity	
	2018-09-03 20:24:28	1 200	Sprif party Sprif party	
Rends				
		LAYE POWER S	RZERO	

Zen DPQM Provides Answers

Zen DPQM provides timestamped pictures of waveforms before and after events, providing information that enables facilities to go back in time to methodically identify and correct the root causes of events. Zen actively captures power quality information at the STS, PDU, and RPP - permitting thorough post-event analysis.



© Copyright 2019 LayerZero Power Systems, Inc.



Technical Specifications

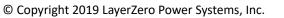
Or See De Se

	Zen DPQM Parameters	Mains	Subfeeds or Branch Circuits
	Volts (L-L) Phase A/B/C (volts RMS)		
Voltage Monitor	Volts (L-N) Phase A/B/C (volts RMS)	\checkmark	
	Phase Rotation	\checkmark	
Current Monitor	CT Reversed Phase A/B/C/N	\checkmark	\checkmark
	Current Phase A/B/C/N (amperes RMS)	\checkmark	✓
	Frequency (hertz)	✓	
	Real Power (kilowatts)	\checkmark	\checkmark
	Apparent Power (kilovolt-amperes)	✓	\checkmark
	Reactive Power (kilovolt-amperes reactive)	✓	\checkmark
Devices Manifest	Power Factor		\checkmark
Power Monitor	Energy (kilowatt-hours)		
	Block Demand (kilowatts)	Image: A start of the start	
	Block Demand Peak (kilowatts)		
	Rolling Demand (kilowatts)	 Image: A set of the set of the	 Image: A set of the set of the
	Rolling Demand Peak (kilowatts)		✓
Power Quality	Percent VTHD1 (percent)	Image: A start of the start	 Image: A second s
	Waveform Capture	Image: A start of the start	 Image: A second s
	Phase - Under Voltage A/B/C (Alarm)	✓	
	Phase - Over Voltage A/B/C (Alarm)		
	Phase - Low Voltage A/B/C (Warning)		
	Phase - High Voltage A/B/C (Warning)	✓	
	Phase - Over Current A/B/C (Alarm)		 Image: A set of the set of the
Alarms	Phase - High Current A/B/C (Warning)	 Image: A set of the set of the	
	Under Frequency (Alarm)	 ✓ 	
	Over Frequency (Alarm)	 ✓ 	
	High VTHD1 (Warning)	 ✓ 	
	Over VTHD1 (Alarm)	 Image: A set of the set of the	
	Phase Rotation (Alarm)	✓	



Technical Specifications

ePanel-HD1 Models with Syster	n Withstand Ratings							
	Fault Rating at Rated Voltage - Electronic Trip, Molded Case Switch Main Circuit Breaker							
120/208 V, 3-Phase, 4-Wire + Ground	65kAIC							
220/380 V, 3-Phase, 4-Wire + Ground								
230/400 V, 3-Phase, 4-Wire + Ground								
240/415 V, 3-Phase, 4-Wire + Ground	25kAIC or 65kAIC							
277/480 V, 3-Phase, 4-Wire + Ground								
480 V, 3-Phase, 3-Wire + Ground								
Mechanical Characteristics								
Dimensions:	24"W x 95"H x 12"D (609.6 mm W x 2286mm H x 304.8 mm D)							
Weight	450 lbs (204 kg)							
Enclosure Mounting	Wall-Mounted or Free Standing							
Color	Textured Powder Coat White (RAL 7035), Blue (RAL 5017), Black, Custom							
Sectionalization	Hinged Dead Front Doors with IR Ports							
Circuit Breaker Identification	Labels Viewable Through Polycarbonate Window							
Electrical Characteristics								
Panel Board Withstand	65 kA							
Frequency	50 Hz, 60 Hz							
Poles	as 3-pole							
Phases 3-Phase, 3-Wire (Input); 3-Phase, 4-Wire + Ground (Output)								
Neutral Rating	100%, 200%							
Input Feeder Termination Main Circuit Breaker Mechanical Lugs								
Distribution	SafePanel [™] Distribution							
Main Circuit Breaker Type	400 AF (100% Rating Available) Electronic Trip, or Molded Case Switch							
Branch Circuit Breakers Type	15 A-100 A Thermal Magnetic							
Selective Trip Coordination	Guaranteed Selective Trip Coordination up to 25 kAIC							
Power Quality Monitoring Technology	ower Quality Monitoring ower Quality Monitoring Technology Zen DPQM™ (Distribution Power Quality Monitoring)							
Waveform Capture	Local Display, Remote Display via Web Browser; Includes Disturbance Analyzer							
Operational Characteristics								
Cooling	Convection Cooling							
Cable Access								
	Top/Bottom							
Service Access	Front Only Access							
IR Scan Port Type	InSight™ IR Portholes							
Display Type	3.2" LCD with Membrane, 10.5" Color Touch Screen GUI (Optional)							
Connectivity								
Meters	Local Display, Ethernet, Modbus/TCP, http via Web Browser (Non-Proprietary)							
Alarms	Local Display, Ethernet, Modbus/TCP, http via Web Browser (Non-Proprietary)							
Summary Alarm	Dry Contacts							
Waveforms	Local Display, Ethernet, http via Web Browser (Non-Proprietary)							
History/Event Log	Local Display, Ethernet, http via Web Browser (Non-Proprietary)							
Diagnostics	Local Display, Ethernet, http via Web Browser (Non-Proprietary)							
Time Synchronization	Network Time Protocol (NTP)							
Standards Conformance								
UL	ETL listed to UL 60950							
CSA	cETL listed to Std C22.2 No. 107.1							
	All product specifications are subject to change without notice.							





Learn more at www.LayerZero.com



LayerZero Power Systems, Inc. 1500 Danner Drive Aurora, OH 44202 U.S.A.

© 2019 LayerZero Power Systems, Inc.

LayerZero Power Systems, LayerZero.com and the LayerZero logo are registered trademark of LayerZero. All product specifications are subject to change without notice.